# **Ology Walkstation**

Understanding

Ology Walkstation

192

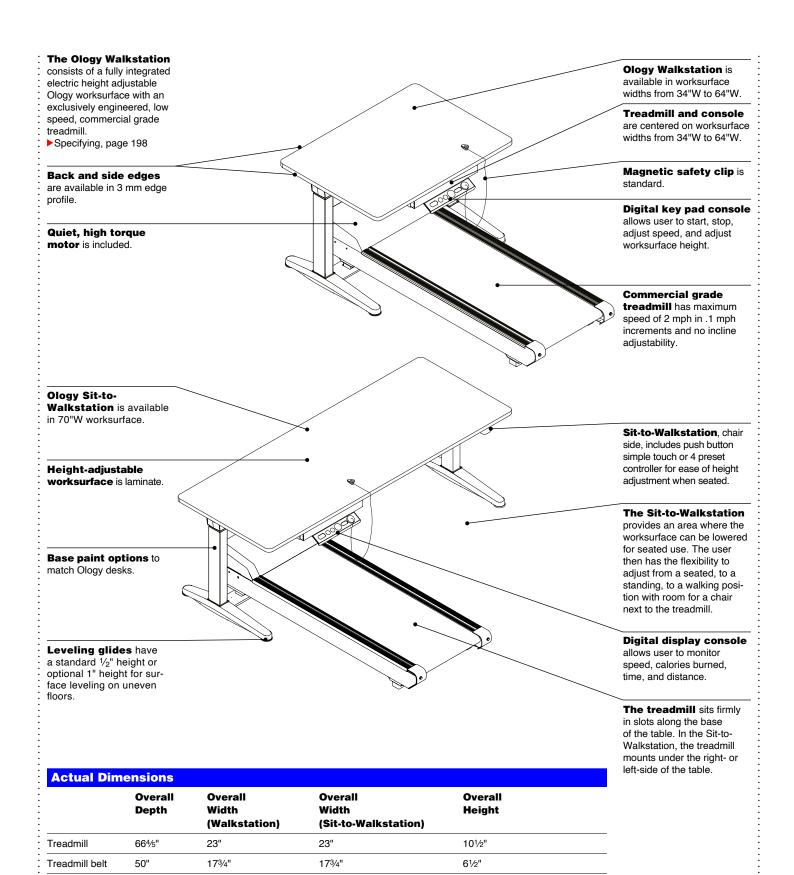
198

Specifying

Ology Walkstation

**Ology Walkstation** 

# **Ology Walkstation**



261/10"-521/5"

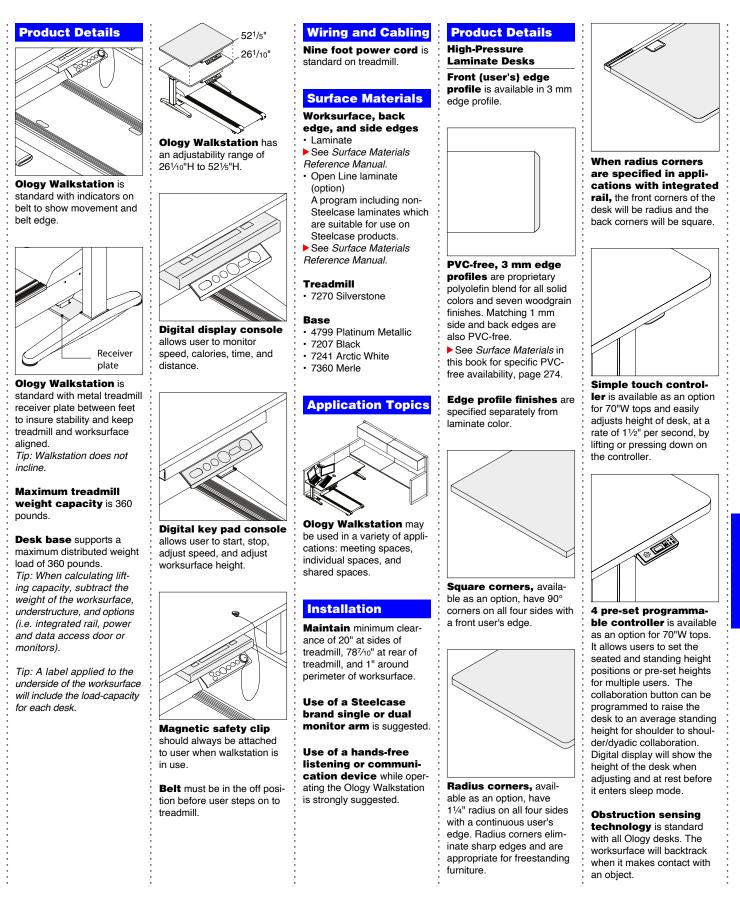
Worksurface

29" or 30"

34", 40", 46",

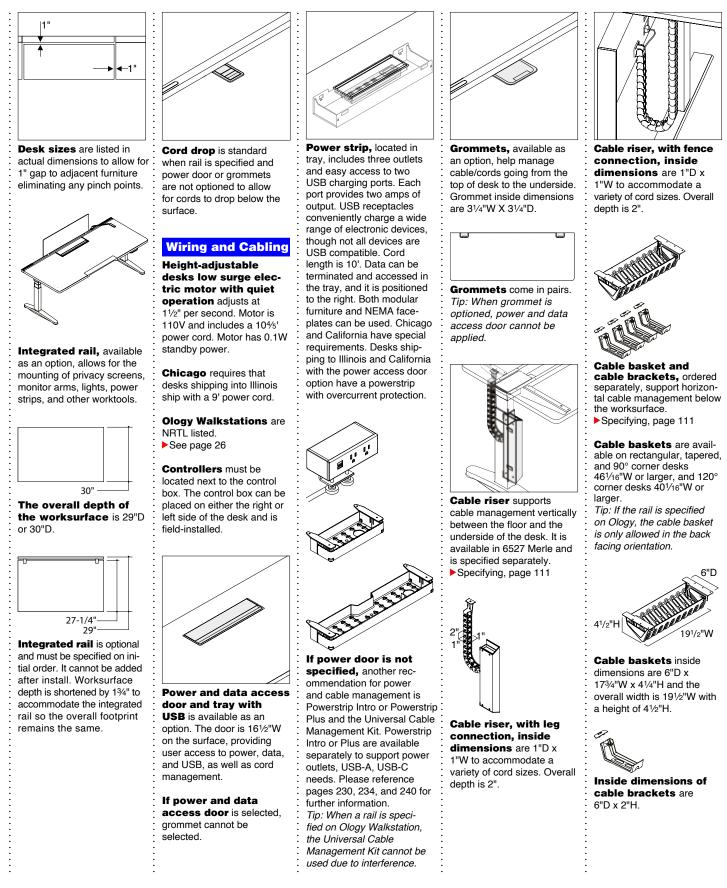
52", 58", or 64"

70"



**Diogy Walkstation** 

### Ology Walkstation, continued



#### **Surface Materials**

#### High-Pressure Laminate Desk

- Laminate
- See Surface Materials
- Reference Manual.
- · Open Line laminate
- (option)
- A program including non-
- Steelcase laminates which
- are suitable for use on
- are suitable for use of
- Steelcase products. See Surface Materials
- Reference Manual.

### 3 mm edge profile

- Plastic
- -----

#### Height-adjustable base

- 4799 Platinum Metallic
  7207 Black
  7241 Arctic White
  7202 Martic
- 7360 Merle

#### Power and Data Access Door and Tray

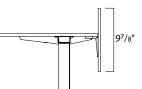
- Door
- Paint
- Anodized Aluminum

#### Door bezel

6527 Merle

#### **Application Topics**

Moving desks can collide with other components. Do not install overhead storage, desk-height power, or desk accessories in the path of height-adjustable desks.
▶ See page 26



Modesty screens maximum modesty screen height from underside of worksurface is 97/s".

#### Universal privacy/modesty screens in privacy

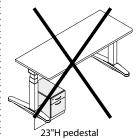
mount only with 191/5" above and 51/2" below worksurface.

#### Screens not allowed on Walkstation:

- Universal privacy/modesty screens in privacy/ modesty mount
- Soffio screens
- Acrylic modesty screen
- Ology modesty panels
- Fixed personal/modesty screens
- Universal boundary screens

#### **Screens allowed on Walkstation:**

- Sarto and Sarto curved screens
- Acrylic privacy screen
- · Fixed personal screen only above the worksurface



Any storage higher than 22" will impede the height range of the desk. *Tip: Do not place storage underneath controller*.

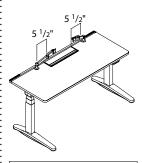


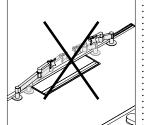
When the power access door is optioned, on any storage taller than 191/2"H will impede the height range of the desk.

Tip: Do not place storage underneath controller.



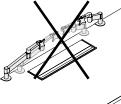
When optioning the integrated rail, without the power access door, attach: CF monitor arm with FrameOne bracket or C-clamp installed prior to rail. *Tip: The cable basket cannot be used in the same location.* 





When optioning both the integrated rail and power access door, flat panel monitor arms cannot be c-clamped  $5\frac{1}{2}$ " on either side of the power door.

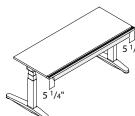
When optioning the integrated rail and using a cable basket, there will not be enough room to C-clamp behind the basket.



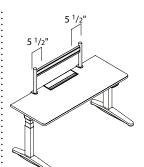
When optioning the power access door only, flat panel monitor arms cannot be c-clamped behind the power door (except for Eyesite) or 51/2" to either side.

# **CF monitor arms** cannot be rail mounted.

 See page 43 for Steelcase Monitor Arm Guidelines.
 Tip: The cable basket cannot be used in the same location.



When attaching lighting, fixed privacy screens, or flat panel monitor arms to the integrated rail, there is a 51⁄4" mounting free zone on each end of the rail.



When installing SlatRail with a power door only, do not c-clamp the stanchions 5<sup>1</sup>/2" on either side of the power door.

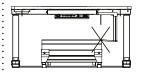
All assemblies meet or exceed ANSI/BIFMA standards.

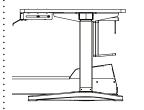
# **A**WARNING

See page 26 for Workstation Design Guidelines and Requirements.



Keyboard assemblies are not allowed.





When mounted on user side, CPU mini only works with desktop widths of 58" and 64". If mounted on back edge, CPU mini only works on desktop width of 70", or if CPU mini depth is less than 9½", works on width of 64".

Installation

**Desks** ship with pre-drilled holes for mounting bases.

Height-adjustable base requires attachment to the worksurface.

Base supports a maximum distributed weight capacity of 360 pounds (2-leg). *Tip: When calculating lifting capacity, subtract the weight of the worksurface, understructure and options (i.e. integrated rail, power and data acess door).* 

Tip: A label applied to the underside of the worksurface will include the load-capacity for each desk.

					• Options	
Worksurface Shape	w	• Worksurface	• Worksurface Weight		<ul> <li>Integrated</li> <li>Rail</li> <li>Weight</li> </ul>	• Power and Data Access Door Weight
W RD						
		29"D	30"D			
Rectangular	34"	26 lb	27 lb	7.8 lb	5.1 lb	N.A.
Rectangular	34" 40"	-		7.8 lb 9.0 lb	5.1 lb 5.8 lb	N.A. 6.9 lb
Rectangular		26 lb	27 lb			
Rectangular	40"	26 lb 30 lb	27 lb 31 lb	9.0 lb	5.8 lb	6.9 lb
Rectangular	40" 46"	26 lb 30 lb 34 lb	27 lb 31 lb 36 lb	9.0 lb 10.1 lb	5.8 lb 6.6 lb	6.9 lb 6.9 lb
Rectangular	40" 46" 52"	26 lb 30 lb 34 lb 39 lb	27 lb 31 lb 36 lb 41 lb	9.0 lb 10.1 lb 11.3 lb	5.8 lb 6.6 lb 7.3 lb	6.9 lb 6.9 lb 6.9 lb

## **Ology Walkstation Options Availability Chart**

Available Not available

	Rectangular							
	34"W	40"W	46"W	52"W	58"W	64"W	70"W	
Grommet								
Integrated Rail								
Power Door		Center	Center	Center	Center	Left, Right, or Center	Left, Right, or Center	

Note: Grommet and power door cannot be specified together.

. . . . . . . . . . . . . . . .

# **Ology Walkstation**

		Standard Includes	<b>Required to Specify</b>		
	Need help? Product details, page 192	<ul> <li>Worksurface: High-Pressure L 3 mm plastic edge</li> <li>Electric height-adjustable sit-to Modular widths: 34"-70"</li> <li>½" adjustable glides</li> <li>Desk power cord: 10<sup>4</sup>/<sub>5</sub>'</li> <li>Attachment hardware</li> <li>Treadmill: 7270 Silverstone</li> <li>High-torque motor</li> <li>Digital display and keypad con</li> <li>Magnetic safety clip</li> </ul>	<ol> <li>Style number</li> <li>Desk depth</li> <li>Desk width</li> <li>High-Pressure Laminate color number for worksurface</li> <li>Plastic color number for profile edge on laminate worksurface</li> <li>Paint color number for base:</li> <li>4799 Platinum Metallic</li> <li>7207 Black</li> <li>7241 Arctic White</li> <li>7360 Merle</li> <li>Desk corner style (see below under Required Selections)</li> <li>Options, if selected</li> <li>See Surface Materials, page 274.</li> </ol>		
		<b>Required Selections</b>	<b>Required to Specify</b>		
~	Desk Corner Style	<ul><li>Square corners</li><li>Radius corners</li></ul>	U.S. Price No cost +\$93	Specify with square corners. Specify with radius corners.	
		Options	U.S. Price	<b>Required to Specify</b>	
b: For laminate group 2 d group 3, please refer the electronic catalog or nartTools.	Surface Materials	<ul> <li>High-Pressure Laminate</li> <li>Laminate price group 2</li> <li>Laminate price group 3</li> <li>Open Line laminate</li> </ul>	desks See information at left See information at left +\$ 102 plus cost of laminate	Specify laminate color number. Specify laminate color number. See Surface Materials Reference Manual	
o: Ology Walkstation work- rface widths 34"W, 40"W, "W, 52"W, 58"W, or 64"W.		Base <ul> <li>Paint price group 1</li> <li>Paint price group 2</li> </ul>	No cost +\$ 44	Specify paint color number. Specify paint color number.	
o: Ology Sit-to-Walkstation orksurface width is 70".	Integrated Rail	<ul><li>Without integrated rail</li><li>With integrated rail</li></ul>	No cost +\$ 448	Specify without integrated rail. Specify with integrated rail.	
	Power and Data Access Door, Tray and USB	tray and USB: paint group 1 or 2 • Power and data access door, tray and USB:	+\$1124 +\$1140	Specify with power and data access door and select paint color number. Specify with power and data access door and select anodized aluminum.	
	Power and Data Access Door	anodized aluminum     Centered     Left	No cost No cost	Specify with centered position. Specify with left position.	
		• Right	No cost	Specify with right position.	
	Grommet	• Grommet	+\$ 61	Specify with grommet.	
	Glides	• 1" adjustable glides	+\$ 46	Specify with 1" glides.	
	Controller – 70"W	<ul><li>Simple touch controller</li><li>4 Pre-set controller</li></ul>	No cost +\$ 173	Specify with simple touch controller. Specify with 4 pre-set controller.	



Specification Information								
		U.S. Base Prices						
Style	Depth	•34"W	•40"W	•46"W	•52"W	•58"W	•64"W	• 70"W
Number	•	-		•		•	•	•
OLWALK	29" or 30"	\$9385	\$9666	\$9956	\$10,256	\$10,563	\$10,880	\$11,205
:	:	:	:	:	:	:	:	:





