

CAMPFIRE BIG TABLE


Inspired by your favorite gathering places, Campfire Big Table anchor spaces, bringing people together for project work, impromptu meetings and team celebrations.















Campfire Table Drawer

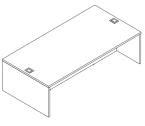
Stay organized by storing project materials or breakroom supplies

Campfire Big Table 28"
TS4TL28

Dimensions Depth: 48" Width: 96" Height: 28"

Dimensions Depth: 48" Width: 96" Height: 40"

TS4TL40



Campfire Big Table 28" with Grommets TS4TLP28

Campfire Big Table 40" with Grommets TS4TLP40

Dimensions Depth: 48" Width: 96" Height: 28"

Dimensions

Depth: 48" Width: 96" Height: 40"



Table Drawer TS4TLDRW

Dimensions Depth: 18" Width: 46" Height: 3"





Ideal for displaying accessories and mounting screens, Rail adds functionality and performance.



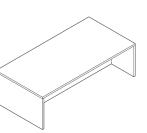


Receptacles provide hassle-free power while keeping the worksurface clean and flush.

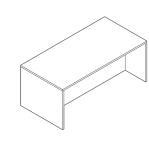


Contrasting Modesty Panel Go bold with a contrasting modesty panel.

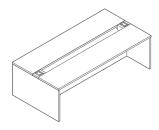
in Big Table's optional Drawer.



STATEMENT OF LINE



Campfire Big Table 40"





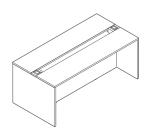
Dimensions

Depth: 48" Width: 96" Height: 28"

Campfire Big Table 28" Half Depth TS4TLH28

Dimensions

Depth: 24" Width: 96" Height: 28"



Campfire Big Table 40" with Trough TS4TLT40

Dimensions Depth: 48" Width: 96" Height: 40"



Campfire Big Table 40" Half Depth TS4TLH40

Dimensions Depth: 24" Width: 96" Height: 40"

Product details

Campfire Big Table

- + 13/8" thick worksurface and end panels
- 1" thick center panel
- 3mm radius edge band on top sides
- 1mm radius edge band on vertical sides
- Adjustable leveling glides
- Ships ready to assemble

Trough

- 6" opening with 4" depth
- Flip grommets standard on each end
- Power receptacles available in place of standard grommets
- Hardwire options available through specials

Grommets

- Comes standard with flip grommets
- Power receptacles available in place of standard grommets
- Hardwire options available through specials

Half depth Campfire Big Table

· Center panel located at the end, not in the center

Table Drawer

- Can be placed in three different locations
- Two can be used side-by-side

Surface materials

Available in all Steelcase High Pressure Laminates (HPL), Low Pressure Laminates (LPL) and Veneers.

Contrasting Modesty Panel

Contrasting finishes are limited to the primary (Low Pressure Laminate with contrasting Low Pressure Laminate, High Pressure Laminate with Contrasting High Pressure Laminate, or Veneer with contrasting Veneer).

Trough

Platinum Metallic (4799)

Grommets

Anodized aluminum

Table Drawer

Low Pressure Laminate with Black (247L) laminate interior

The Campfire collection

Designed for casual spaces in the office, the Campfire collection brings people together with reconfigurable lounge seating, built-in power, visual privacy, mobile work surfaces and a range of finishes to fit your style. With modern lines and durable, all-day comfort, the Campfire collection delivers style and quality without sacrificing performance.

Campfire Big Table finishes shown: 17-0079227 | Big Table 40" top in OP Planked Oak (3P61), drawers in Arctic White (2L30) 16-0068987 | Big Table 40" in Storm Wenge (2LSW) 17-0080202 | Big Table 28" in OP Planked Oak (3P61) 17-0081948 | Big Table Half Depth 40" top in Ash Wenge (2LAW), center panel in Merle (2LMG) 17-0084122 | Big Table Half Depth 40" top in Rosewood (3GFX), center panel in Merle (2LMG) 17-0080060 | Big Table 40" in OP Planked Oak (3P61), drawers in Arctic White (2L30) 16-0016078 | Big Table 40" with Trough in Arctic White (2L30) 17-0080273 | Big Table in OP Planked Walnut (3P71) 17-0081708 | Big Table 40" top in Ash Wenge (2LAW), center panel in Merle (2LMG)



Item #17-0005487 Updated 07/17 ©2017 Steelcase Inc. All rights reserved. All specifications subject to change without notice. Trademarks used herein are the property of Steelcase Inc. or of their respective owners. Printed in U.S.A.

