Steelcase[®]

Think®

Office Chairs

Think's award-winning design re-imagined what an office chair could do, and how sustainable it could be. With simple controls, adjustability options, and lumbar support, Think allows anyone, anywhere to get comfortable and get to work.



Smart Simplicity

Our first office chair designed with a weight-activated mechanism – Think does the thinking for you. Designed to meet the growing trend of mobile workers and their needs, Think allows anyone to get comfortable quickly.



Style Forward

With beauty to match brains, Think serves up style that is warm tailored and sophisticated. Now you can choose from a curated collection of monochromatic neutral color schemes and warm toned metallics. With a breadth of materials and options, Think feels at home in any workspace.



Performance Features



Back Support

LiveBack® Flexor System conforms to your spine to provide flexibility and support as you move.



Seat Ergonomics

Seat includes flexible edges and adaptive bolstering in the foam providing a pressure-free sit.



Recline Adjustment

Recline range includes full recline, a boost setting, mid stop, and upright back lock.



Weight-activated Adjustment

Responds to your body weight to provide the right amount of back tension as you recline. Includes "boost" offering additional tension for those who need it.



Fully Adjustable Arms

Standard 4-dimensional arm support adjusts to preferred height, width, depth and pivot.



Lumbar Support

Standard height-adjustable lumbar support.

Product Range



Task Chair



Draughtman



Visitor Chair

Features + Options

Options



Arms (Fixed, 1D, 4D, Armless)



Headrest



Coathanger

Base



Polished Aluminium



Painted Aluminum Base



Plastic Base



Metallic Lux Base



Braked Castors Soft or Hard



Glides

Back Styles



3D Knit



3D Microknit




Upholstered



Quilted Upholstered

Surface Materials

3D KNIT












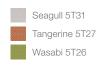
3D MICROKNIT











Monochromatic

Frame, outer back, arms, base match

- Seagull 7243
 Platinum Metallic 4799
 Platinum Solid 7190
- Merle 7360

 Black 6205

Contrasting

Frame, arms, base different color than outer back (outer back always Merle)



Lux Application

- Lux on frame, arms, base
- · Lux on arms, base
- Lux on base only

Lux Finishes





Night Bronze 4B24

Dimensions

Seat height (with seat impact absorber)	410mm - 525mm
Seat height (without seat impact absorber)	415mm - 518mm
Seat depth (knit)	400mm - 465mm
Seat depth (upholstered)	395mm - 445mm
Seat width	510mm
Back height	570mm
Arm height (from seat fixed)	210mm
Arm height (1D armrest)	175mm - 277mm
Arm height (4D armrest)	180mm - 285mm

(Following 1335-1:2020: "Office furniture" $_$ Office work chair)

Product Certifications + Declarations

SCS Indoor Advantage™ Gold

NF Environment

GS Zertifikat

EPD (Environmental Product Declaration)

PEP (Product Environmental Profile)

CarbonNeutral® product certification (available as an option)

EN 1335-1:2020 EN 1335-2:2020

NF OEC Office Excellence

Availability + Manufacturing

Think is manufactured by Steelcase in Sarrebourg, France (ISO 9001, ISO 14001, ISO 45001, ISO 50001, and PEFC (PEFC/10-31-1050) for the EMEA market (Europe, Middle East and Africa). It is also available in the Americas and Asia Pacific.

Additional Product Materials



3D-Models



Webpage



Photo Collection