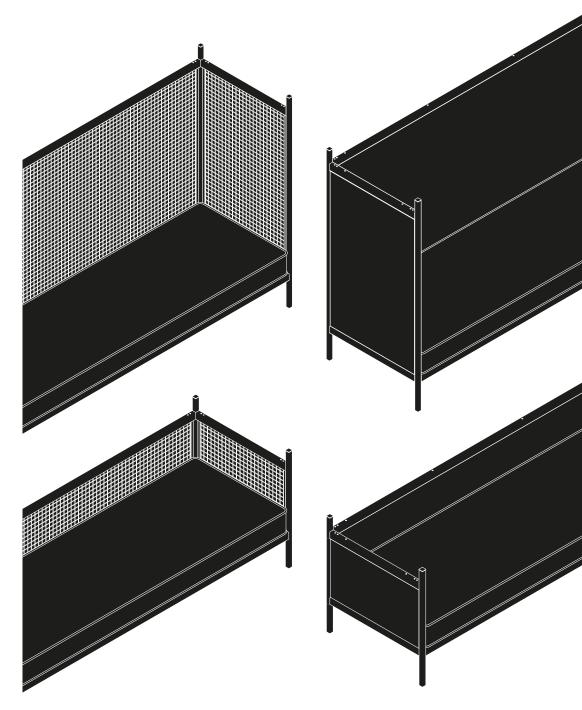
ESTABLISHED & SONS United Kingdom Phone +44 (0)20 7608 0990 establishedandsons.com

ESTANDSONS LTD Estandsons Warehouse Intereuropa d.d. Mednarodni prehod 8, SI-5290 Šempeter pri Gorici, Slovenija



GRID STRAIGHT SOFA Ronan & Erwan Bouroullec





GRID STRAIGHT SOFA HIGH Ronan & Erwan Bouroullec

A colourful room-within-a-room, the raw shell of the GRID System provides a base for modular seating, shelves, tables and screens, which can be integrated in different ways to create a playful and multifunctional environment for informal meetings, presentations or simply hanging out.

THE DESIGNER

Ronan & Erwan Bouroullec have been working together for over 20 years, bonded by diligence and challenged by their distinct personalities. From designing spaces to furniture, taking on architectural projects to designing textile wall systems or comprehensive collections, the brothers maintain drawing and experimental activity as essential to the development of their work. Their designs are part of select international museums' permanent collections, including the Musée National d'Art Moderne, Centre Pompidou and the Musée des Arts Décoratifs in Paris, New York's MoMA, the Art Institute of Chicago, the Design Museum in London, and the Museum Boijmans van Beuningen in Rotterdam.



General Information

IMPORTANT. RETAIN FOR FUTURE REFERENCE: READ CAREFULLY

DESIGN 2021

DIMENSIONS

High: L2486 × D800 × H1584mm Low: L2486 × D800 × H834mm DESCRIPTION

Straight Sofa High & Low

MATERIALS

Powder-coated mild steel, Larch Veneered Plywood, Polyurethane foam, removable upholstery covers, Larch Veneered Tricapa.

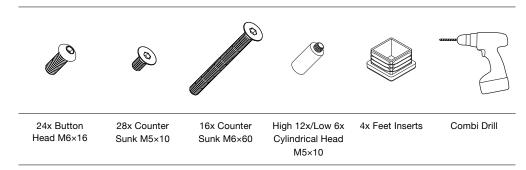
INSTRUCTIONS OF USE

Work shelf (optional): Do not place items that exceed 30KG. GRID is designed and tested for L1 "general use" areas. Suitable environments for this product include: office buildings, showrooms, public halls, function rooms, cafés, restaurants, canteens, banks and bars.

CLEANING GUIDELINES

Larch Veneered Plywood & Tricapa: Clean with duster. Use a lint-free cloth with warm soap foam for tougher stains. Avoid abrasive solvents, as they may damage the material. This product is for indoor use only. For major maintenance or repairs, consult the retailer. Once the product or its components are no longer used, make sure that they are disposed of correctly through the public waste disposal services.

REQUIRED FOR INSTALLATION (PANEL)



REQUIRED FOR INSTALLATION (MESH)









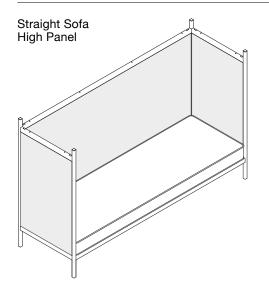
24x Button Head M6×16

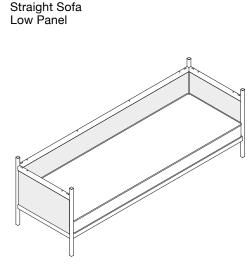
28x Counter Sunk M5×10

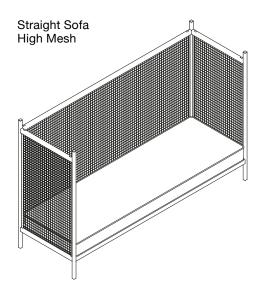
4x Feet Inserts

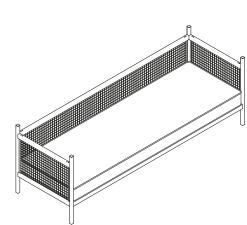
Combi Drill

Installation





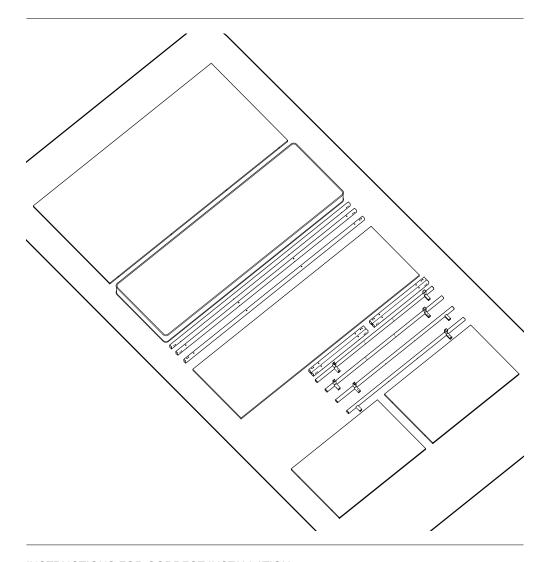




Straight Sofa

Low Mesh

1. Layout contents on a rug or soft surface to prevent scratching of the components. Check the correct bolts are included before assembling.



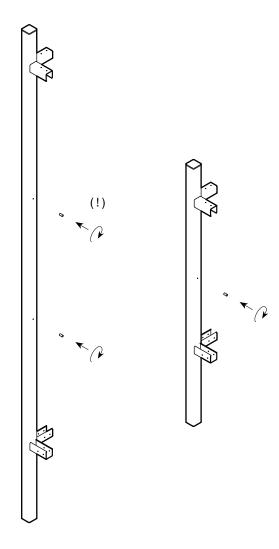
INSTRUCTIONS FOR CORRECT INSTALLATION

Always use a minimum of THREE PEOPLE when assembling this Product. Always be mindful of the weight of this product and take the necessary precautions during assembly to avoid any harm. Always use a qualified person for the installation. Damaged parts of the furniture should be exclusively replaced by the manufacturer or a qualified person. E&S declines all responsibility for products that are modified.

2. Insert vertical wood locators into legs.

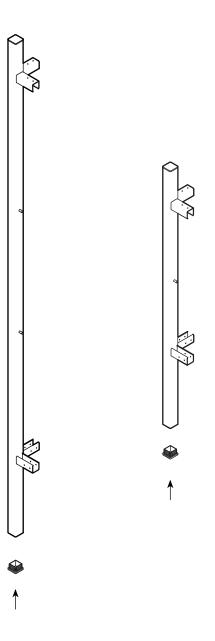
Take caution not to over tighten the M5×10mm Cylindrical Head bolts (!)

Straight Sofa Panel Only




3. Insert Plastic feet into the bottom of the legs.

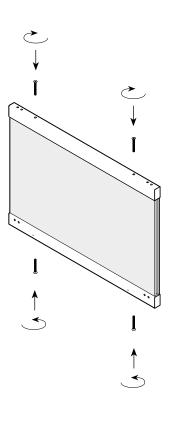
Straight Sofa Panel/Mesh



4. Assemble side steel tubes with larch or upholstered panel. Take caution not to over tighten the M6×60mm CSK bolts (!)

Straight Sofa High Panel Only Straight Sofa Low Panel Only

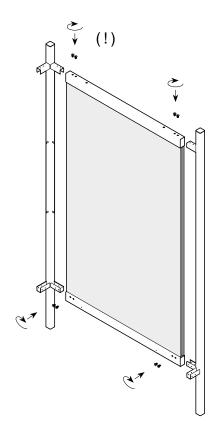


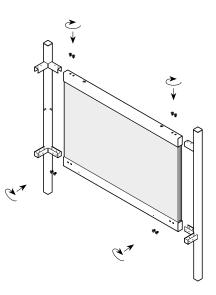


5. Insert the back and front legs

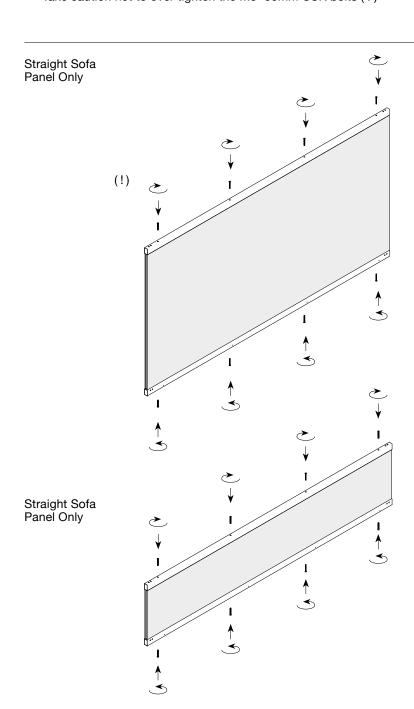
Take caution not to over tighten the M5×10mm CSK bolts (!)

Straight Sofa High Panel/Mesh Straight Sofa Low Panel/Mesh



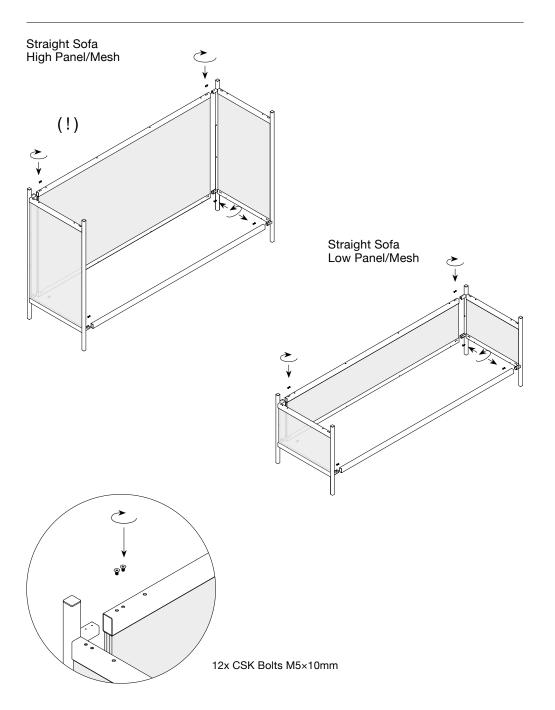


6. Assemble back steel tubes with larch or upholstered panel. Take caution not to over tighten the M6×60mm CSK bolts (!)



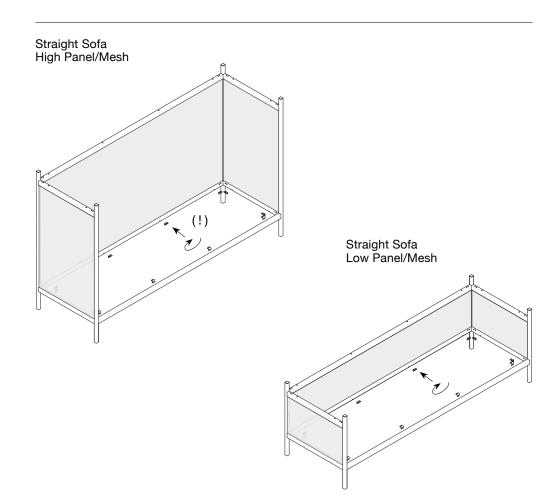
7. Ensure the recommended amount of people are assisting for this step. Insert the two side units into the back unit and lower front tube.

Take caution not to over tighten the M5×10mm CSK bolts (!)

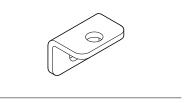


8. Attach the brackets to the base of the frame. Ensure they are in the correct position before tightening.

Take caution not to over tighten the M6×16mm Button Head bolts (!)



REQUIRED FOR INSTALLATION

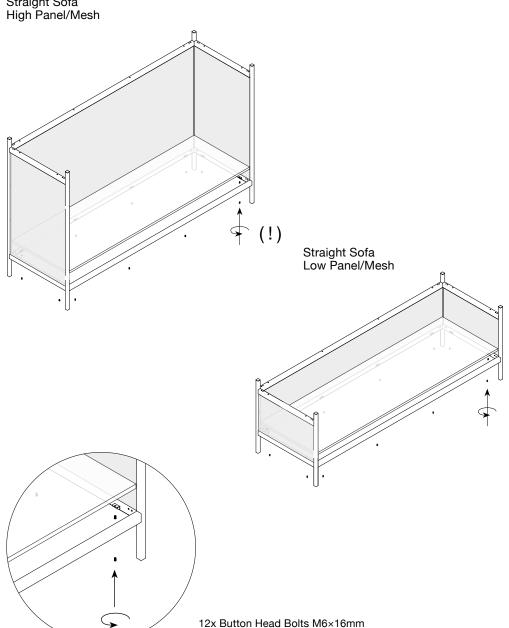


12x Brackets

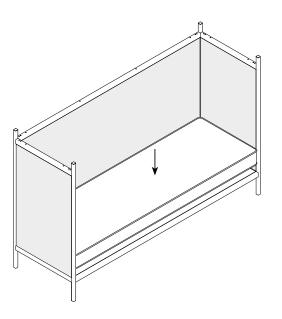
9. Place the larch base panel. Ensure all bolts at the front, back and sides are screwed in. Take caution not to over tighten the M6×16mm Button Head bolts (!)

10. Place cushion on top of Base Panel.

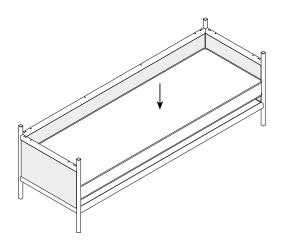




Straight Sofa High Panel/Mesh



Straight Sofa Low Panel/Mesh

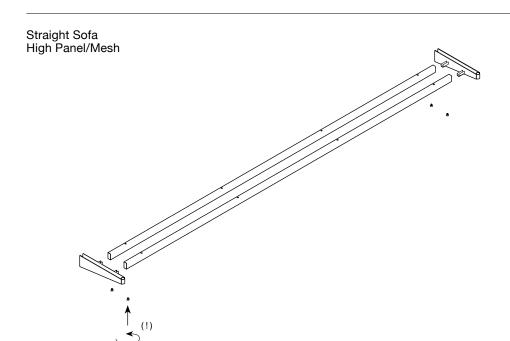


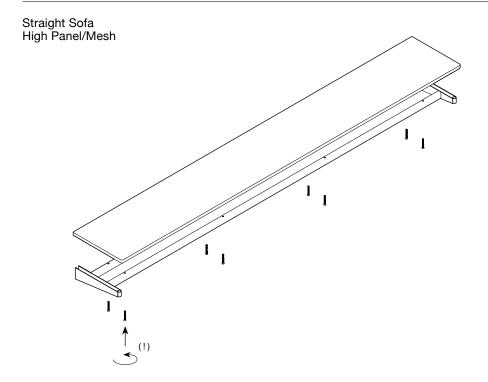
11. Insert the brackets into the cross bracing.

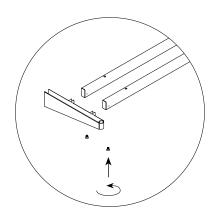
Take caution not to over tighten the M5×10mm CSK Bolts (!)

12. Place the shelf panel on the frame.

Take caution not to over tighten the M6×50mm CSK bolts (!)



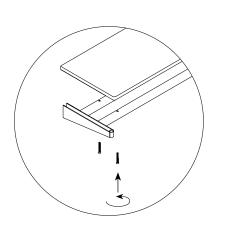




REQUIRED FOR INSTALLATION



4x M5×10mm CSK Bolts



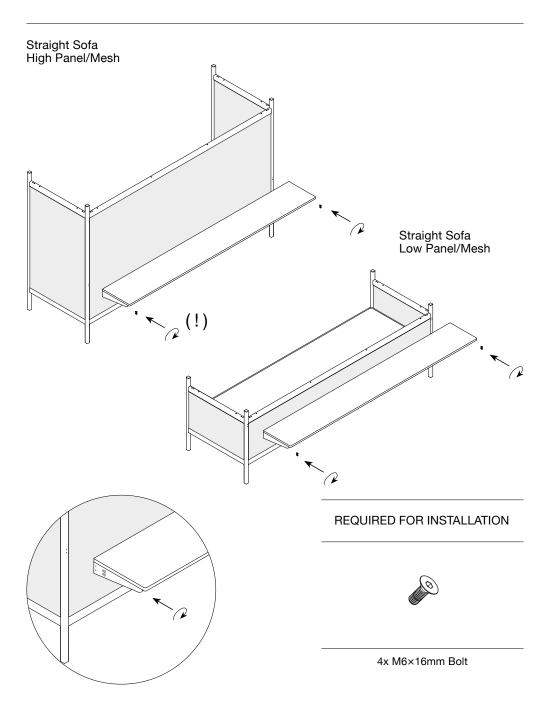
REQUIRED FOR INSTALLATION



8x M6×50mm Bolts

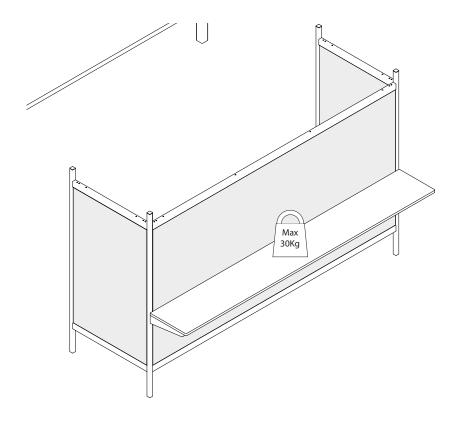
13. Attach shelf to back of sofa.

Take caution not to over tighten the M6×16mm CSK bolts (!)



14. Do not place items that exceed 30Kg on the shelf.

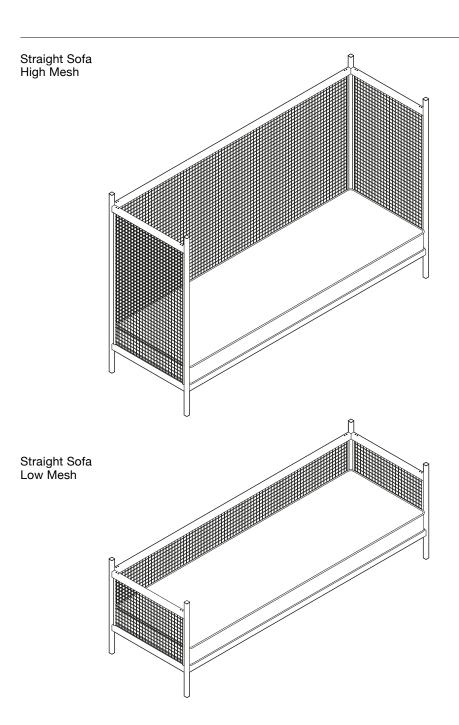
Straight Sofa High & Low Panel/Mesh



Assembled

Straight Sofa High Panel Straight Sofa Low Panel

Assembled



About Established & Sons

Established & Sons is a British brand representing all that is innovative in contemporary design. By supporting the best creators of our time, it has built a collection for people who are passionate about design, presenting imaginative products with style and personality.

Designers and artists are afforded the freedom to explore their own language, advancing pioneering ideas that deliver exceptional furniture and lighting collections. Combined with Established & Sons' commitment to skilled craftsmanship and cutting-edge manufacturing techniques, this produces intelligent designs that are at the same time diverse in the extreme and united in their guest for the extraordinary.

The Established & Sons collection includes some of the most important examples of 21st-century design. Many of the pieces have been acquired by international museums, galleries, institutions and private collections.

Follow us on Instagram