Steelcase

480 Node® 5-Arm Base Chair (with or without Worksurface) and Stool for Customer Service Shim Installation



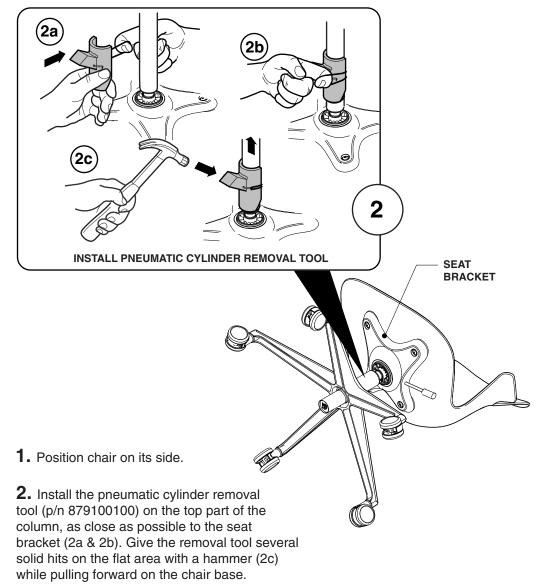


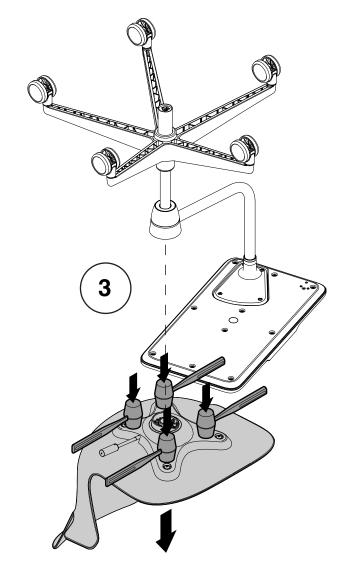
© 2017 Steelcase Inc. Grand Rapids, MI 49501 U.S.A. Printed in U.S.A. Page 1 of 4 P/N 1156275001 Doc # 102497 Rev A

Steelcase

Removing Seat Shell

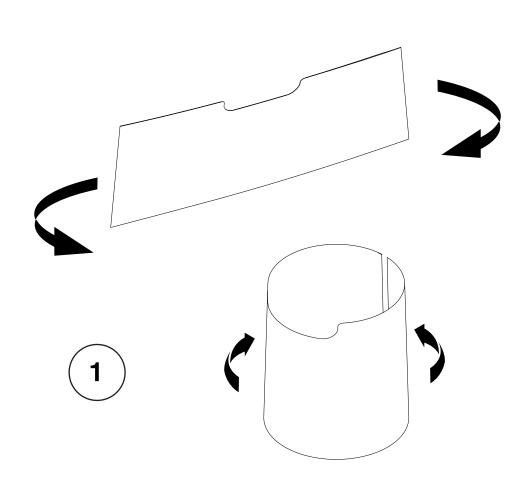
NOTE: Refer to step 3 for worksurface version.



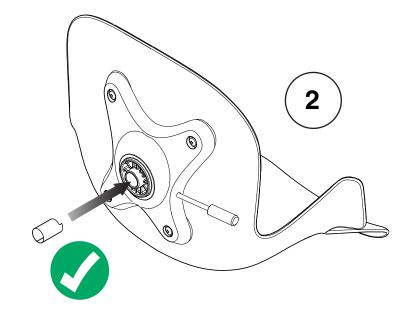


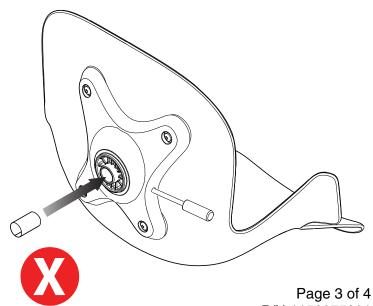
Page 2 of 4 P/N 1156275001 Doc # 102497 Rev A

Steelcase Shim Installation



- 1. Roll shim into a cone
- Insert shim into seat bracket
 Align notch in shim with feature in seat bracket
 NOTE: Notch in shim should face front of seat





Page 3 of 4 P/N 1156275001 Doc # 102497 Rev A

